

CAT#:

TYPE:

APPLICATIONS

The linear 4x4 LED Linear fixture is for distinctive architectural lighting plans. Ideal for corridors, lobbies and office areas. The 4x4 Series fixtures can be installed individually or in group patterns. Die-formed and welded 22-gauge cold rolled steel. Removable end plates allow continuous wireway mounting.

FEATURES & BENEFITS

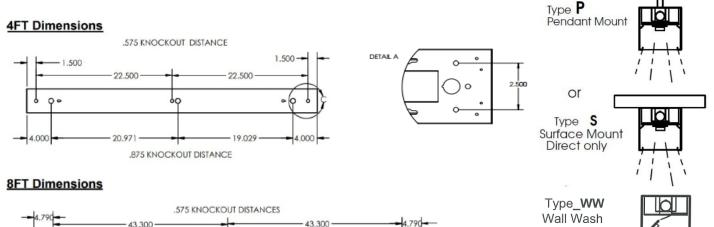
· Fixtures can be surface mounted, recessed mounted or pendant

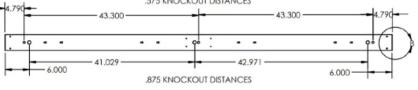
hung by stem or cable

- Accepts various lenses or louvers
- 8' units have a steel mullion to join two individual diffusers
- Optional welded light-leak flanges are available on ends
- Option to continuous row mount is standard by removing end plates
- Every fixture is individually tested
- Recessed versions are all IC Rated (L44R,L44RF,L44RR)
- ETL_{us} listed for damp location



DIMENSIONS









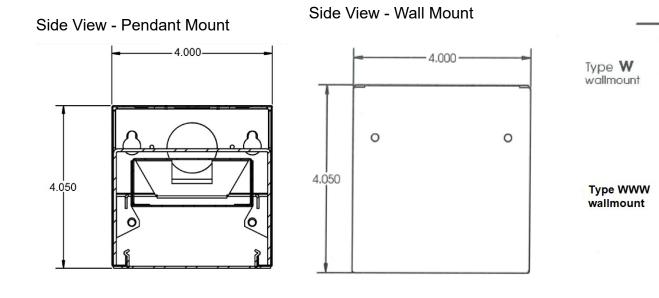
Dimensions and specifications subject to change without notice.



CAT#:

TYPE:

DIMENSIONS



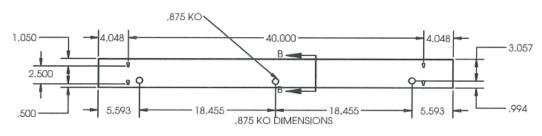


4

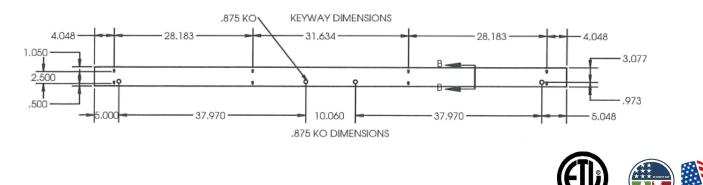
6

4

4FT Dimensions



8FT Dimensions





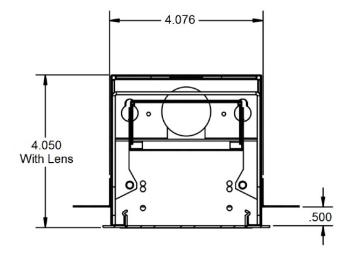


CAT#:

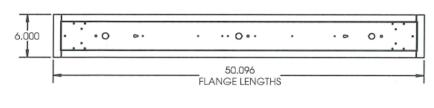
TYPE:

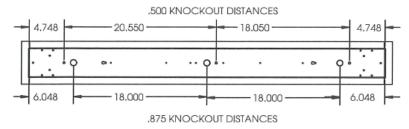
DIMENSIONS

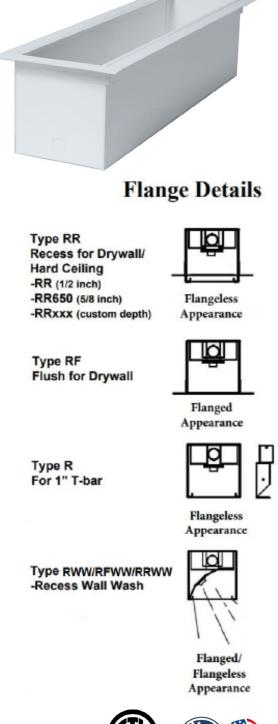
Side View - Recessed



4FT-RR Dimensions











© COPYRIGHT 2008-20 MOBERN LIGHTING COMPANY REVISED 02/07/2020



CAT#:

TYPE:

ORDERING

EXAMPLE: L44R 48 LED 24 DMV WH MW 30 EM SS H4W PI1

			LED								
1. SERIES		2. LENGTH	3. GEAR	GEAR 4. WATTAGE/LUMENS		5. DRIVER		6. FINISH		7. LENS	
	Flange Recessed Flangeless	48 48" long96 96" long	LED	24 48 57	<u>4 ft & 8 ft.</u> 24W 2400 Lumens 48W 4800 Lumens 57W 5400 Lumens <u>8 ft. only</u>	DMV SDMV	120-277V Multivolt 0-10V Dimmable Step dimming Multivolt	WH SL BK BZ IN	Matte White Silver Matte Black Bronze Iron	MW S.5 SF	Matte White lens (std) .100 thick lens Specular Parabolic Louver (1/2"x1/2"x3/8")
L44S	Appearance Surface Mount			97 114	97W 9600 Lumens 114W 10800 Lumens	LUT	Lutron Driver1			SF	Snap-in Frosted Lens -85% Transmission Baffled Louver
L44W L44P	Wall Mount Pendant Mount									20	Damed Louver

8. COLOR TEMP		9. REFLECTOR(O) ²	10. EN	10. EMERGENCY(O) ²		11. SENSOR(O) ²		12. HANGING KIT(O) ²			
30 35	3000K 3500K	Blank Standard WW Wall Wash	EM	Emergency Battery Pack 10W ~ 1700 lumens	SS	Integral Occupancy	H4W	Cable kit with 4 cable + power feed cable incl. w/ white canopy			
40 50	4000K 5000K		EM5	Emergency Battery Pack 5W	SNS200	Sensor ALC Qualified	H4W5	Cable kit with 4' cable + power feed 0-10V dimming cable included w/ white canopy (5 wire)			
				~ 850 Lumens			H4W6	Cable kit with 4' cable + power feed 0-10V dimming and EM cable incl. w/ white canopy (6 wire) (check local codes)			
							H12W	Cable kit w/ 12' cable + power feed cable incl.w/ white canopy			
							H12W5	Cable kit w/ 12' cable + power feed 0-10V dimming. Cable included with white canopy (5 wire)			

13. PLUG IN(O)2

14. CONFIGURATION

Individual

Ender Run

Joiner

Beginner Run

BLANK

-В

-E

-J

- 3 wire harness, including white, black PI1 and green
- 4 wire harness, including white, black, PI2 green and blue for emergency backup
- PI3D 5 wire harness, including white, black, green, violet and gray

Notes: *See Lutron Chart for Driver & Controls Options



Dimensions and specifications subject to change without notice.



CAT#:

TYPE:

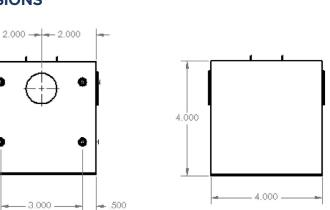
L44 JOINER BOX

The L44 joiner box provides a sleek and modern solution for joining multiple linear fixtures to produce a visually appealing and continuous run. Easily create custom runs featuring 90° turns as well as "X" and "T" patterns. The joiner box is available in the same colors as the linear fixtures for the perfect match and finish.

FEATURES AND BENEFITS

- Joiner box can be pendant hung by stem or cable
- Available in 1 way, 2 way, 3 way, and 4 way options
- · Seamless design that is both fashionable and functional
- Formed and welded 22-gauge cold rolled steel
- Internal press in nuts creates ease in joining assembly
- Grommeted wire ways protect wiring

DIMENSIONS



ORDERING

.724

2.190

1.186 ł

.500 -

EXAMPLE: L44_JB -1WAY P WH A-HC301WH

- 3.000 -

1. SERIES	2. CONFIGURATION	3. HK		4. FINISH		5. OPTIONS		
L44_JB		P NP	Power Non-Power	WН ВК	White Black	A-HC301WH	Cable kit with 4' cable + power feed cable included with white canopy	
	-2WAY 90° -2WAY 180° -3WAY			SL IN	Silver	A-HC301WH5W	Cable kit with 4' cable + power feed 0-10Vdimming cable included with	
	-4WAY			BZ	Bronze	A-HC302WH	white canopy (5 wire) Cable kit with 12' cable + power feed cable included with white canopy	
						A-HC302WH5W	Cable kit with 12' cable + power feed 0-10Vdimming cable included with white canopy (5 wire)	

Dimensions and specifications subject to change without notice.

